

# **INSTALLATION INSTRUCTIONS**

6" Shower Rose - V16

9" Shower Rose - V17

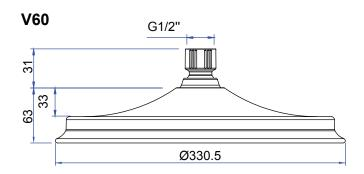
12" Shower Rose - V60

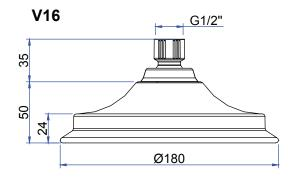
## **Important**

- Please check this product immediately to ensure that it has not been damaged and is complete. Before installation, please make sure this product is the correct model and you have all the parts required for installation and using.
- Please read these instructions carefully and keep it for future reference.

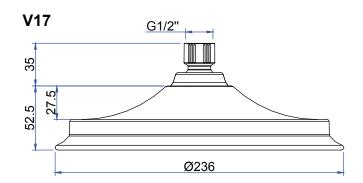
# SHOWER ARM FILTER WASHER

## **Dimension**





SHOWER ROSE



### <u>Maintenance</u>

We do NOT recommend you use any household cleaners to clean the product. Because these cleaners change substance or formula too frequently. The product should be always cleaned only with soapy water and rinsed with clean water and dried with a soft cloth.

I-1 B